Pradhan Mantri Awas Yojana (PMAY-U)



Proposal for 10 projects with 5158 EWS Houses under Vertical-3 AHP Proposal for 44 projects with 20869 validated Beneficiaries under Vertical 4 – BLC (N) Proposal for 98 projects with 10343 validated Beneficiaries under Vertical 4 – BLC (E)

Presented to 36th CSMC Dated 24-07-2018



State Urban Development Agency (SUDA), Government of Uttar Pradesh

PROGRESS OF PMAY (U)



Indicators	Current Status (No.)
■ Cities Approved	653 Nos
■ Total Application Received after De duplication	27,64,203
 Total Physical Validation completed in ULB's Total no of Applications physically Validated Demand Survey Completed . SECC 2011 data linkage 	635 ULBs 24,61,462 601 ULBs 28% average
Cases accepted/rejected (including deduplication)	15,29,495/11,56,913
■ Whether HFAPoA Submitted	69 cities
■ Whether AIP Submitted	No
■ Whether HFAPoA & AIP entered in MIS	Under Progress
 SLTC/CLTC staffs approved vs. placed 	SLTC – 07 and CLTC - 75
■ Target of DUs in 2018-19	5,20,000 DUs
State Budgetary Provision for PMAY (U)	3000 Cr.



STATUS OF MANDATORY CONDITIONS

Mandatory conditions	Current Status
Dispensing the need for separate Non Agricultural (NA) Permission	Complied
Prepare/amend their Master Plans earmarking land for Affordable Housing	Under Progress
Single-window, time bound clearance for layout approval and building permissions	Complied
Adopt the approach of deemed building permission and layout approval on the basis of pre-approved lay outs and building plans.	Complied
Amend or legislate existing rent laws on the lines of the Model Tenancy Act.	Under Progress
 Additional Floor Area Ratio (FAR)/Floor Space Index (FSI)/ Transferable Development Rights (TDR) and relaxed density norms. 	Provision for Additional FAR / FSI done and TDR is under process

INTERFACE WITH MIS



Indicators	Current Status (No.)
■Projects approved:	1340
■Projects entered (7A/B/C/D)	1340
■DUs approved under BLC	3,78,091
Beneficiaries attached	3,24,083
■Houses geo-tagged	1,55,087
■Total fund transferred through DBT (Rs. Crore)	1071.92
■National Electronic Funds Transfer (NEFT)	-
■PFMS/ DBT	In BLC vertical, Rs 927.70 Cr. released to 1,01,586 beneficiaries through PFMS portal and in AHP vertical, Rs. 144.22 Cr. released to different development authorities and Awas Vikas Parishad as 1st instalment
■Aadhar Payment Bridge (APB)	-

PROGRESS OF PROJECTS



Verticals	Houses To Approved	Tendered	Work order	Grounded/In Progress				Completed
	Approved		Issued	Foundation	Lintel	Roof	Total	
■ISSR	-	-	-	-	-	-	-	-
■AHP	33,685	-	-	-	-	-	-	-
■BLC (New)	2,94,531	-	-	142642	11414	1031	155087	117
■BLC (Enhancement)	83,560	-	-	-	-	-	-	-
■Total	4,11,776	-	-	142642	11414	1031	155087	117
■CLSS	Till 23.07.2018, upfront subsidy of Rs 19,303.41 Lakhs released to 9207 beneficiaries.							

Note: Provide the details of relevant projects

PROJECT PROPOSAL BRIEF for Verified Beneficiaries



Verticals	ISSR	AHP	BLC (New)	BLC (E)	Remarks
■No. of Projects	-	10	44	98	
■No. of DUs		5158	20,869	10,343	
■Project Cost in Lakhs		33,864.24	74,456.83	24,061.70	
■Central Share in Lakhs		7,737.00	31,303.50	15,514.50	
■State Share in Lakhs		5,158.00	20,869.00	8,484.04	
■ULB/ IA Share in Lakhs		10,687.65	-	-	
■Beneficiary Share in Lakhs		10,281.59	22,284.33	63.14	

Amount in Lakh

Verticals	Per Unit Cost	Central Share	State Share	ULB/ IA Share	Benf. Share	Completion Time
■ AHP Project	4.50	1.50	1.00	2.50	2.00	18-24 Months
■BLC N - Zone2 & Zone 3	3.36	1.50	1.00	-	0.86	15 Months
■BLC N - Zone3 (BCS) & Zone 4	3.80	1.50	1.00	-	1.30	15 Months

PROJECT PROPOSAL BRIEF for EWS Houses under AHP Vertical



10 Projects in 8 Districts comprising 5158 EWS Dwelling Units under AHP was recommend for the approval by SLAC held on 22/06/2018 and 20.07.2018.

Amount in Lakh

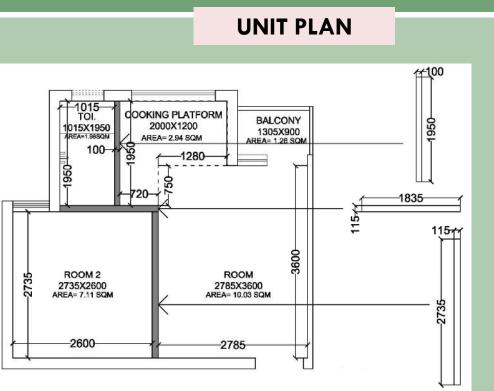
Sr.	CITY	No. of EWS DUs	Implementing Agency	Central Share	State Share	Impl. Agency Share	Benef. Share	Total Project Cost
1	Lucknow		Lucknow Development Authority	312.00	208.00	295.40	416.00	
2	Moradabad	304	Moradabad Development Authority	456.00	304.00	710.10	608.00	2078.10
3	Moradabad	288	Moradabad Development Authority	432.00	288.00	699.44	576.00	1995.44
4	Ghaziabad	1056	Ghaziabad Development Authority	1584.00	1056.00	6777.53	2112.00	11529.53
5	Allahabad	141	M/S Innovators Digital Ad Pvt.Ltd	211.50	141.00	299.95	282.00	934.45
6	Bareilly	364	M/S Mohan Infra Developers Pvt. Ltd	546.00	364.00	71.37	719.99	1701.36
7	Agra	365	M/S Atul Infraestate Pvt. Ltd.	547.50	365.00	252.44	730.00	1894.94
8	Hapur	880	M/S Ureka Bilders Pvt.Ltd	1320.00	880.00	98.42	1733.60	4032.02
9	Kanpur	576	M/S Shanvi Resorts Pvt.Ltd	864.00	576.00	750.24	1152.00	3342.24
10	Kanpur	976	M/S Tread Stone Pvt. Ltd.	1464.00	976.00	732.76	1952.00	5124.76
	TOTAL	5158		7737.00	5158.00	10687.65	10281.59	33864.24

Saleable Cost of EWS DU as approved by State Rs. 4.50 Lakhs

Drawing & Design of DUs at Agra under AHP.







UNIT		TOTAL CARPET AREA X=				
CLUSTER - I	ROOM 1 (A)	ROOM 2 (B)	KITCHEN	TOILET (D)	INTERNAL WALL AREA	(A+B+C+D+E)
SQM.	10.03	7.11	2.94	1.98	0.72	22.77
SQFT.	107.96	76.53	31.65	21.31	7.75	245.09



LAYOUT PLANS: UNIT PLAN

Drawing & Design of DUs at Agra under AHP.





CLUSTER PLAN- TYPE I (15 UNITS/ FLOOR)

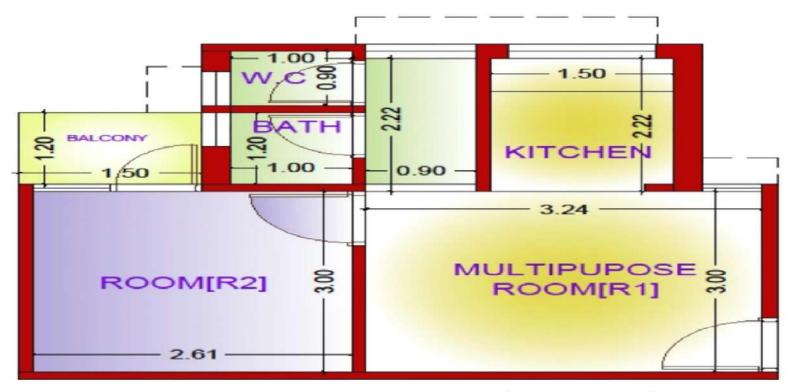
	UNIT		CA	ARPET AREA			TOTAL CARPET	EVTEDNAL	PALCONV.	DINIT LID ADEA OF	CODE ADEA	CLIDED DIJUT
CLU	JSTER - I	ROOM 1 (A)	ROOM 2 (B)	KITCHEN	TOILET (D)	INTERNAL WALL AREA	AREA X= (A+B+C+D+E)	EXTERNAL WALL AREA (F)	BALCONY (G)	BUILT UP AREA OF FLAT Y=(X+F+G)	(PER UNIT)	UP AREA
:	SQM.	10.03	7.11	2.94	1.98	0.72	22.77	3.18	1.26	27.21	3.85	31.06
9	SQFT.	107.96	76.53	31.65	21.31	7.75	245.09	34.23	13.56	292.89	41.44	334.33

PEEYUSH BRINASTAMA
ARCHITEGT
CA9871849

LAYOUT PLANS: CLUSTER PLAN

Drawing & Design of EWS DUs at Bareilly under AHP.





CARPET AREA=25.64 SQ.MT SUPER AREA OF ONE UNIT=34.59 SQ.MT

ROOM[R2]	7.83 sqm
MULTIPUPOSE ROOM[R1]	9.72 sqm
KITCHEN	3.33 sqm
BATH	1.20 sqm
w.c	0.90 sqm
BALCONY	1.80 sqm

PROJECT NAME-

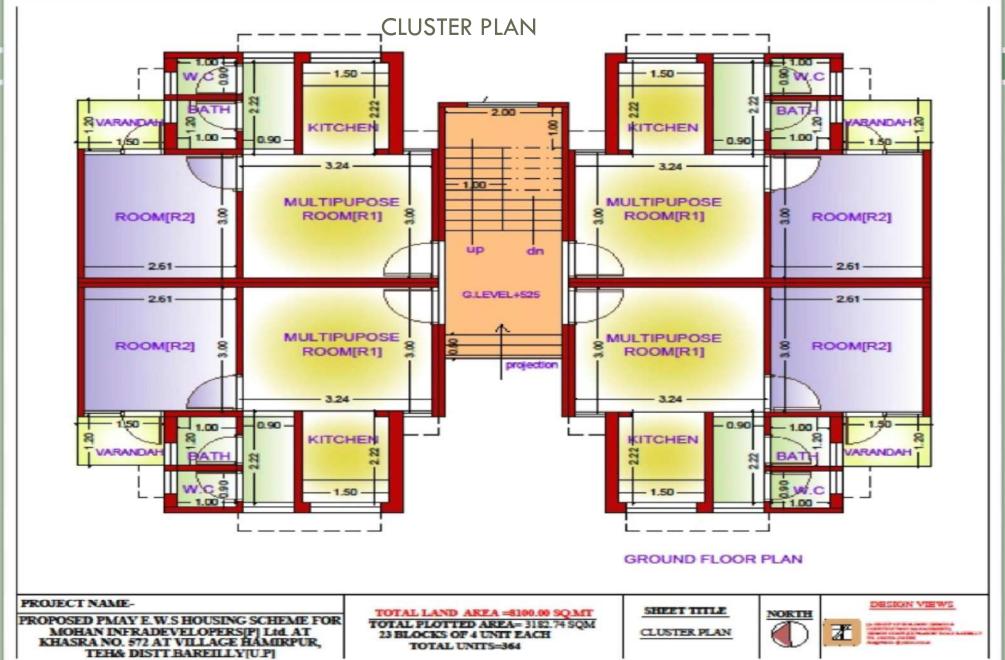
PROPOSED PMAY E.W.S HOUSING SCHEME FOR MOHAN INFRADEVELOPERSIP] Lid. AT KHASRA NO. 572 AT VILLAGE HAMIRPUR, TEH& DISTT.BAREILLY[U.P] TOTAL LAND AREA = 5100,00 SQ MT TOTAL PLOTTED AREA = 3162.74 SQM 23 BLOCKS OF 4 UNIT EACH TOTAL UNITS = 364 UNIT PLAN





Drawing & Design of EWS DUs at Bareilly under AHP.





Drawing & Design of DUs at Lucknow under AHP.

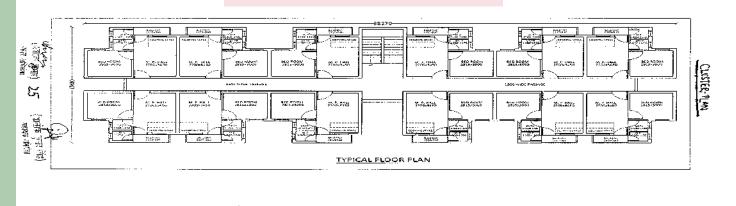




UNIT PLAN



CLUSTER PLAN



Drawing & Design of DUs at Bithoor, Kanpur under AHP.



TABLE SHOWS ROOM DIMENSION ACCORDING TO NORMS AND AS PROVIDED

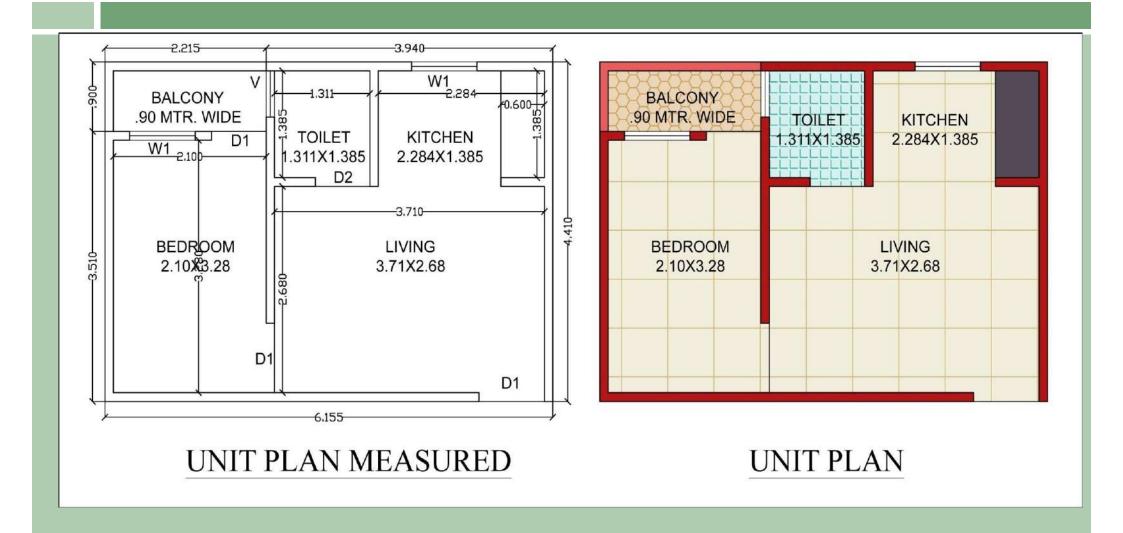
	r	NORMS	PROVISION			
ROOMS	AREA IN SQ.MT.	MIN. DIMENSION IN MM.	AREA IN SQ.MT.	DIMENSION IN MM.		
ROOM 1	9.0	2.5 WIDE	9.44	3900/2785X280 0		
ROOM 2	6.5	2.1 WIDE	6.60	2200X3000		
KITCHEN	3.3	1.5 WIDE	3.88	1585x2450		
W.C	0.9	0.9 WIDE	0.9	1000X900		
BATH	1.2	1.0 WIDE	1.2	1000X1200		
UTILITY BALCONY	-	0.9 WIDE	1.25	1030		

EWS UNIT

CARPET AREA - 23.27 SQ. M.

Drawing & Design of EWS DUs at KANPUR under AHP.





PROJECT PROPOSAL BRIEF for Verified Beneficiaries under BLC(N)



Amount in Lakh

Earth Quake Zone Classification	Proposed DUs under BLC (N)	Central Share (1.5L)	State Share (1L)	Beneficiary Share	Total Cost
Zone-III	11060	16,590.00	11,060.00	9,505.14	37,155.14
Zone-IV/BCS	9809	14,713.50	9,809.00	12,779.19	37,301.69
Total	20869	31,303.50	20,869.00	22,284.33	74,456.83

Cost of DU in Zone II/Zone III – 3.36 Lakh & Cost of DU in BCS & Zone IV – 3.80 Lakh

PROJECT PROPOSAL BRIEF for Verified Beneficiaries under BLC(E)



Amount in Lakh

Earth Quake Zone Classification	Proposed DUs under BLC (E) Central Share (1.5L)		State Share (upto 1L)	Beneficiary Share	Total Cost
Zone-II	42	63.00	38.04	1.08	102.12
Zone-III	4,805	7,207.50	3,794.98	62.06	11,064.54
Zone-IV	5,281	7,921.50	4,445.85	0.00	12,367.35
<u>BCS</u>	215	322.50	205.17	0.00	527.67
Total	10,343	15,514.50	8,484.04	63.14	24,061.68

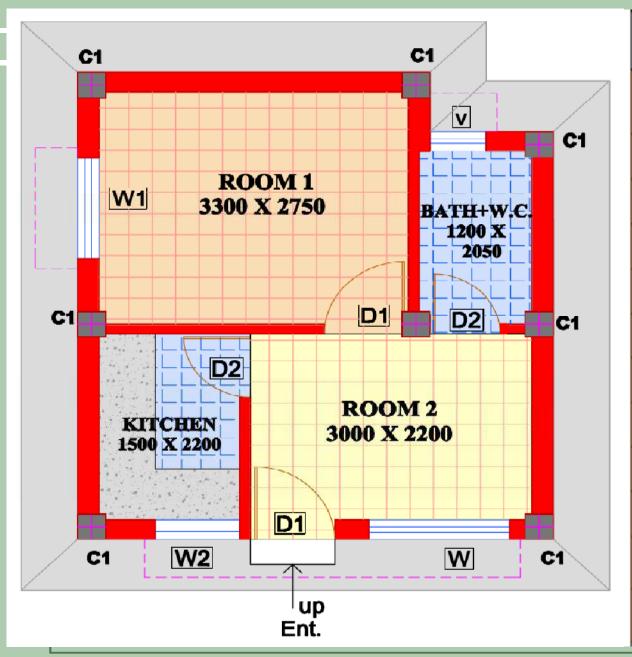


PROJECT PROPOSAL BRIEF

Checklist	Status (Y/N)
■Layout plan(as per NBC norms) Attached	Yes, attached
■SLAC/SLSMC approval/Minutes submitted	SLAC approval on 22/06/18 & 20/07/18 AND SLSMC approval on 22/06/18 & 23/07/18
■Land title status (encumbrance free)	Yes for 31,212 Beneficiaries
■Beneficiary list (BLC) submitted	Yes
■No. of Beneficiaries with Aadhar ID	31,212 Nos
■No. of Beneficiaries with other Unique ID	-
■No. of Aadhar seeded Bank accounts	-
■Status of physical & social infrastructure	Provisions will be made at ULB Level
Implementation plan/Completion period	15 Months
■Beneficiary consent sought	Yes

Proposed DU Layout Plan & Room Sizes under BLC(N)





AREA STATEMENTS

SL.	DESCRIPTION	LENGHT	WIDTH	AREA (SQ.M.)
1.	ROOM1	3.30	2.75	9.075
		0.90	0.115	0.104
2	ROOM2	3.00	2.20	6.600
		0.90	0.23	0.207
3.	KITCHEN	1.50	2.20	3.300
		0.75	0.115	0.086
4,	BATH+W.C.	1.20	2.05	2.480
		0.75	0.115	0.086
	DEDUCTION OF	- 0.0392		
	C	21.77		
		27.110		

Site Photographs - Gorakhpur









Site Photographs - Bakshi ka Talab, Lucknow











Site Photographs – Bakshi ka Talab











Site Photographs of Pre Cast Model House











Site Photographs of Pre Cast Model House











GLIMPSES OF PROGRESS



Distribution of Allocation Letter in Varanasi



Tentative Road Map - 2022



Year		Total in			
Icai	BLC(N/E)	AHP	ISSR	CLSS	Lakh
2017-18	2.00	2.00	ó	1.00	5.00
2018-19	2.00	1.50	0.20	1.00	4.70
2019-20	0.50	1.00	ó	1.00	2.50
2020-21	ó	ó	ó	1.00	1.00
2021-22	ó	ó	ó	1.00	1.00
Total	4.50	4.50	0.20	5.00	14.20

Note:-

ÉTarget of AHP component is related to Housing Department, Govt of UP.

ÉTarget of ISSR component depend on consent of tenable slum dwellers on the Govt. Land.

ÉTarget of CLSS component depends upon the loan sanctioning by banks / PLIs and for this component HUDCO and NHB.

BEST PRACTICE/ INNOVATION



Innovative technology Adopted

Best practice to be shared

- 1. Systematic approach has been adopted for demand survey.
- 2. Development of dedicated portal for Demand generation: Total demand generated through this portal is 12,14,151 Nos.

Details of IEC initiatives

- 1. Organization of workshops at State Level, District Level an ULB Level.
- 2. Organization of Awareness camps at community level for better participation.
- 3. Frequent Newspaper Advertisement regarding demand survey under PMAY (U) and its benefits.
- 4. Verification of beneficiary through Call center.

RAY – AT A GLANCE

Financial Status -

							(Amt in Cr.)	
project Approved	No of cities covered	Total Project Cost	ACA Committed	ACA released	Total fund released by SUDA (CS+SS)	Total Expenditure against fund released	UC sent to Gol	
18	16	574.26	279.22	170.61	274.38	207.22	109.31	

RAY – AT A GLANCE

Physical Status -

project Approved	DUs Sanctioned	DUs Type	DUs Completed	DUs in Progress	DU Occupied	DUs Unoccupied
18	8409	IN-SITU / Relocation	4059	390	4059	0

Progress of ray - Pokhar Purva slum of Kanpur (Housing)



Progress of ray - Jhansi (Housing)



Progress of BSUP-IHSDP

Physical Progress

S. No.	Scheme Name	Total Sanction Project	No. of DUs		Phy	ysical Progr	ess		Completion Certificate		
		. 10,000	Sanction DUs	After Surrender	DUs Complete d	DUs in Progress	DUs Allotted	Occupied		Sent to Gol	
1	2	3	4	5	6	7	8	9	10	11	
1	BSUP	69 / 67	68217	45599	42645	2954	43827	38538	6	6	
2	IHSDP	164 / 159	47399	37818	34511	3307	29944	27016	25	25	
	Total	233 / 226	115616	83417	77156	6261	73771	65554	31	31	

Financial Progress (Amt. in cr.)

S. No.	Scheme Name	Project Cost		Amount of ACA		Release ACA to be amount of refund			Balance ACA to be	Total UC sent	Balance UC
No.		Sanction	After Surrender	Sanction	After Surrender	ACA		Totaliasa	refund	Som	
1	2	3	4	5	6	7	8	9	10	11	12
1	BSUP	2353.80	1637.66	1149.04	798.03	876.31	78.28	78.28	0.00	736.83	61.20
2	IHSDP	1325.10	987.67	845.76	624.41	718.19	93.78	93.78	0.00	590.13	34.28
	Total	3678.90	2625.33	1994.80	1422.44	1594.50	172.06	172.06	0.00	1326.96	95.48

PROGRESS OF BSUP & IHSDP



ALLAHABAD





ALIGARH









